CHASER-M6/144P 445-465W

MONO 9BB HALF-CUT MODULE

HC-Chaser

SK8612M(HV)C

1.6℃

It's temperature is 1.6°C lower than that of the conventional module

4% more energy generation



Half-Cut technique leads to increased power output

When the cells are cut into halves, the current are also halved, which enables less internal loss. Series-parallel wiring improves power performance. The working temperature of module and junction box are lower than that of conventional types, which effectively reduces the hot spot risk and reduces overall module damage.



1500

Series-parallel wiring mode results in reduced shading loss

Series-parallel wiring will not only reduce power lows from shade but also improves the effective use of supports and space.

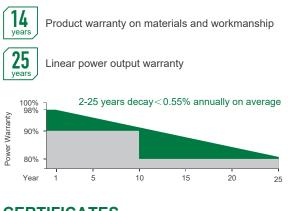
Excellent temperature performance

The temperature of HC module is 1.6 °C lower than that of the conventional module under the same working condition, which results less power loss.

Reduced encapsulation loss due to reduced current HC module is of lower current and lower CTM loss at around 0.2%, while the CTM loss of conventional module is 1%.

1500V high system voltage design

LINEAR PERFORMANCE WARRANTY



CERTIFICATES

ISO 9001: 2015 Quality Management System

ISO 14001: 2015

IEC 61215 / IEC 61730

OHSAS 18001: 2007 Occupational Health & Safety Managemnet System

Environmental Management System Safety Managem

*Certification requirements vary in different markets, please consult with Akcome Optronics sales team for appropriate certification.



All black / Black frame module



Appealing Exterior

HC-Chaser

ELECTRICAL PARAMETERS @ STC

| Max. Power Output Pmax (W) | 445 | 450 | 455 | 460 | 465 |
|-------------------------------|-------|-------|-------|-------|-------|
| Power Tolerance | 0~+3% | 0~+3% | 0~+3% | 0~+3% | 0~+3% |
| Max. Power Voltage Vmp (V) | 41.02 | 41.33 | 41.63 | 41.94 | 42.25 |
| Max. Power Current Imp (A) | 10.85 | 10.89 | 10.93 | 10.97 | 11.01 |
| Open Circuit Voltage Voc (V) | 49.50 | 49.70 | 49.89 | 50.09 | 50.29 |
| Short Circuit Current Isc (A) | 11.37 | 11.41 | 11.45 | 11.49 | 11.53 |
| Module Efficiency (%) | 20.47 | 20.71 | 20.93 | 21.17 | 21.40 |

*STC (Standard Test Condition): Irradiance 1000W/m² , Cell Temperature 25 $^\circ\!C$, Air Mass 1.5 *Measurement Tolerance (±3.0%)

ELECTRICAL PARAMETERS @ NOCT

| Max. Power Output Pmax (W) | 331 | 334 | 337 | 341 | 345 |
|-------------------------------|-------|-------|-------|-------|-------|
| Max. Power Voltage Vmp (V) | 38.20 | 38.47 | 38.73 | 38.99 | 39.06 |
| Max. Power Current Imp (A) | 8.65 | 8.68 | 8.71 | 8.75 | 8.84 |
| Open Circuit Voltage Voc (V) | 46.01 | 46.18 | 46.35 | 46.52 | 46.74 |
| Short Circuit Current Isc (A) | 9.18 | 9.22 | 9.25 | 9.28 | 9.31 |

*NOCT(Nominal Operating Cell Temperature): Irradiance 80 0W/m² , Ambient Temperature 20 °C , Wind Speed 1m/s

TEMPERATURE COEFFICIENTS

| Temperature Coefficients of Pmp | -0.36%/ °C |
|---------------------------------|-------------|
| Temperature Coefficients of Voc | -0.29%/ °C |
| Temperature Coefficients of Isc | +0.048%/ °C |

MECHANICAL PARAMETERS

| Cell Type | Mono 166x83mm |
|----------------------|-----------------------------|
| Number of Cells | 144pcs(6x24) |
| Dimensions (L*W*H) | 2094x1038x30mm |
| Weight | 23.5kg |
| Frame | Anodised Aluminum |
| Junction Box | IP68, 3 bypass diodes |
| Cable, Length | 4.0mm ² , 1000mm |

OPERATING CONDITION

| Maximum System Voltage(V) | 1000(DC) | 1500(DC) | |
|--------------------------------|----------|----------|--|
| Operating Temperature(C) | -40~+85 | | |
| Max. Wind Load / Snow Load(pa) | 2400 | /5400 | |
| Max. Over Current(A) | 2 | 0 | |
| Application Class | Cla | ss A | |
| Fire Rating | Cla | ss C | |
| NOCT(C) | 45 | ±2 | |

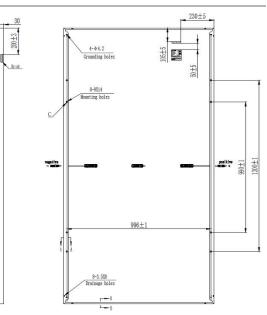
PACKAGE INFORMATION

| Container 40'HQ | 836pcs |
|-------------------|-------------|
| Quantity / Pallet | CTNR: 36pcs |

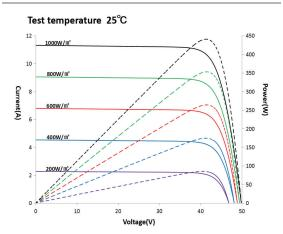
CHASER-M6/144P 445-465W

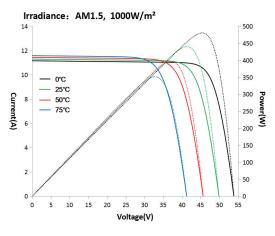
MONO 9BB HALF-CUT MODULE

ASSEMBLY DRAWING (Unit:mm)



I-V CURVES







Tel: 400-101-7000 Email: modulesales@akcome.com www.akcome.com

All Rights Reserved @ Akcome Optronics Science & Technology Co., Ltd. , Any changes, Please take the latest version.